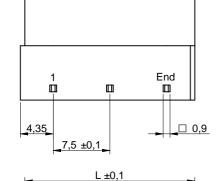
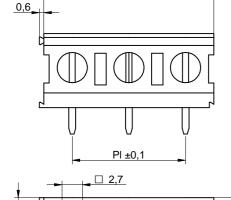
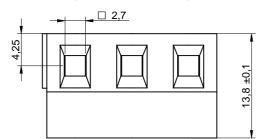
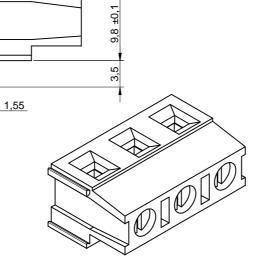
## **Dimensions: [mm]**

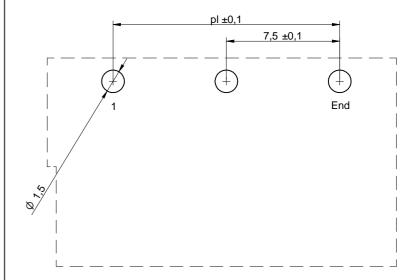








## **Recommended Hole Pattern: [mm]**



## **Pattern Properties:**

Prop	perties		Value	Unit
Pin t	to Pin (Middle)	p <sub>l</sub>	7.5	mm

## **Article Properties:**

Properties		Value	Unit
Pins		2	
Pin to Pin (Middle)	P <sub>I</sub>	7.5	mm
Length	L	15	mm

Würth Elektronik eiSos GmbH & Co. KG EMC & Inductive Solutions

Max-Eyth-Str. 1 74638 Waldenburg Germany

Tel. +49 (0) 79 42 945 - 0

www.we-online.com eiSos@we-online.com



	w. Rising Ca	ORDER CODE	•	·			
ı	<b>Serie 2169</b>						
Ì	DESCRIPTION		-				
	XIa	Fbr	DIN ISO 2768-1m		mE1100	<del></del>	
Į	CREALED	CHECKED	GENERAL TOLERANCE		PROJECTION METHOD		

| 691216900002 | | REVISION | STATUS | DATE (MYYY-MM-DD) | BUSINESS UNIT | PAGE | 11/5 | | 11/5 | | 11/5 | | 11/5 | | 11/5 | | 11/5 | | 11/5 | | 11/5 | | 11/5 | | 11/5 | | 11/5 | | 11/5 | | 11/5 | | 11/5 | | 11/5 | | 11/5 | | 11/5 | | 11/5 | | 11/5 | | 11/5 | | 11/5 | | 11/5 | | 11/5 | | 11/5 | | 11/5 | | 11/5 | | 11/5 | | 11/5 | | 11/5 | | 11/5 | | 11/5 | | 11/5 | | 11/5 | | 11/5 | | 11/5 | | 11/5 | | 11/5 | | 11/5 | | 11/5 | | 11/5 | | 11/5 | | 11/5 | | 11/5 | | 11/5 | | 11/5 | | 11/5 | | 11/5 | | 11/5 | | 11/5 | | 11/5 | | 11/5 | | 11/5 | | 11/5 | | 11/5 | | 11/5 | | 11/5 | | 11/5 | | 11/5 | | 11/5 | | 11/5 | | 11/5 | | 11/5 | | 11/5 | | 11/5 | | 11/5 | | 11/5 | | 11/5 | | 11/5 | | 11/5 | | 11/5 | | 11/5 | | 11/5 | | 11/5 | | 11/5 | | 11/5 | | 11/5 | | 11/5 | | 11/5 | | 11/5 | | 11/5 | | 11/5 | | 11/5 | | 11/5 | | 11/5 | | 11/5 | | 11/5 | | 11/5 | | 11/5 | | 11/5 | | 11/5 | | 11/5 | | 11/5 | | 11/5 | | 11/5 | | 11/5 | | 11/5 | | 11/5 | | 11/5 | | 11/5 | | 11/5 | | 11/5 | | 11/5 | | 11/5 | | 11/5 | | 11/5 | | 11/5 | | 11/5 | | 11/5 | | 11/5 | | 11/5 | | 11/5 | | 11/5 | | 11/5 | | 11/5 | | 11/5 | | 11/5 | | 11/5 | | 11/5 | | 11/5 | | 11/5 | | 11/5 | | 11/5 | | 11/5 | | 11/5 | | 11/5 | | 11/5 | | 11/5 | | 11/5 | | 11/5 | | 11/5 | | 11/5 | | 11/5 | | 11/5 | | 11/5 | | 11/5 | | 11/5 | | 11/5 | | 11/5 | | 11/5 | | 11/5 | | 11/5 | | 11/5 | | 11/5 | | 11/5 | | 11/5 | | 11/5 | | 11/5 | | 11/5 | | 11/5 | | 11/5 | | 11/5 | | 11/5 | | 11/5 | | 11/5 | | 11/5 | | 11/5 | | 11/5 | | 11/5 | | 11/5 | | 11/5 | | 11/5 | | 11/5 | | 11/5 | | 11/5 | | 11/5 | | 11/5 | | 11/5 | | 11/5 | | 11/5 | | 11/5 | | 11/5 | | 11/5 | | 11/5 | | 11/5 | | 11/5 | | 11/5 | | 11/5 | | 11/5 | | 11/5 | | 11/5 | | 11/5 | | 11/5 | | 11/5 | | 11/5 | | 11/5 | | 11/5 | | 11/5 | | 11/5 | | 11/5 | | 11/5 | | 11/5 | | 11/5 | | 11/5 | | 11/5 | | 11/5 | | 11/5 | | 11/5 | | 11/5 | | 11/5 | | 11/5 | | 11/5 | | 11/5 | | 11/5 | | 11/5 | | 11/5 | | 11/5 | | 11/5 | | 11/5 | | 11/5 | | 11/5 | | 11/5 | | 11/5 | | 11/5 | | 11/5 | | 11/5 | | 11/5 | | 11/5 | | 11/5 | | 11

This electronic component has been designed and developed for usage in general electronic equipment only. This product is not authorized for use in equipment where a failure of the product is reasonably expected to cause severe personal injury or death, unless the parties have executed an agreement specifically governing such use. Moreover Würth Elektronik eiSos GmbH & Co KG products are neither designed nor intended for use in areas such as military, acrospace, availation, nuclear control, stain control, ship control), train control, ship control, train control, ship control, ship control), train control, ship c

## **Article Properties:**

Pins	P <sub>I</sub>	L	Order Code
2	7.5 mm	15.0 mm	691216900002
3	15.0 mm	22.5 mm	691216900003
5	30.0 mm	37.5 mm	691216900005

## **Kind Properties:**

Properties		Value	Unit
Standard Polarities 1)		02;03	
Pitch	Р	7.5	mm

<sup>1)</sup> Delivery ex stock for standard polarities, non standard have extended leadtimes

## **Material Properties:**

Insulator Material	PA6/66
Insulator Flammability Rating	UL94 V-0
Insulator Color	Green
Contact Material	Copper Alloy
Contact Plating	Nickel
Terminal Screw Material	Steel
Terminal Screw Plating	Zinc
Wire Guard	Copper Alloy with Tin over Nickel

## **General Properties:**

Operating Temperature	-30 °C up to +120 °C
Compliance	Lead free / RoHS

## **Electrical Properties:**

Properties	Test conditions		Va	Unit	
rioperues			UL	VDE	Ullit
Rated Current		I <sub>R</sub>	14	24	Α
Working Voltage			300	750	V (AC)

Withstanding Voltage	1 min		1600	3000	V (AC)
Contact Resistance		R	20		mΩ

## **Mechanical Properties:**

Tightening Torque	0.5 Nm
Wire Strip Length	6 (mm)
Screw	M3

## **Wire Properties:**

Solid Wire Section (Imperial)	12 to 30 (AWG)
Solid Wire Section (Metric)	3.31 to 0.05 (mm²)
Stranded Wire Section (Imperial)	12 to 30 (AWG)
Stranded Wire Section (Metric)	3.31 to 0.05 (mm²)

### Standard:

UL Approval	E150931 Cat No. CLL (4)
VDE Approval	40021356 Type CLL

## **Packaging Properties:**

Packaging	Вох
-----------	-----

Würth Elektronik eiSos GmbH & Co. KG EMC & Inductive Solutions

Max-Eyth-Str. 1 74638 Waldenburg Germany Tel. +49 (0) 79 42 945 - 0

www.we-online.com eiSos@we-online.com



CREATED CHEC	HECKED	GENERAL TOLERANCE	PROJECTION METHOD	
XIa Fbr	br	DIN ISO 2768-1m	- <del>-                                    </del>	

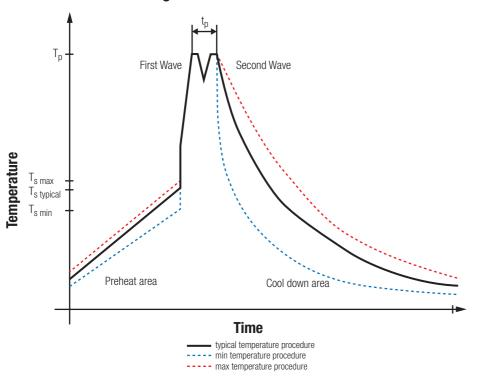
Serie 2169 - 7.50mm Vertical Entry w. Rising Cage Clamp WR-TBL

691216900002

2/5

This electronic component has been designed and developed for usage in general electronic equipment only. This product is not authorized for use in equipment only. This product is not authorized for use in equipment where a failure of the product is reasonably expected to cause severe personal injury or death, unless the parties have executed an agreement specifically governing such use. Moreover Würth Elektronik eiSos GmbH & Co KG must be informed about the intent of such usage before the design-in stage. In addition, sufficient reliability evaluation checks for safety must be performed on every electronic component which is used in electrical circuits that require light is a feet and electronic component which is used in the require light is a feet and electronic component which is used in the electronic component

## **Classification Wave Soldering Profile:**



## **Classification Wave Soldering Profile:**

Profile Feature		Pb-Free Assembly	Sn-Pb Assembly			
Preheat Temperature Min <sup>1)</sup>	T <sub>s min</sub>	100 °C	100 °C			
Preheat Temperature Typical	T <sub>s typical</sub>	120 °C	120 °C			
Preheat Temperature Max	T <sub>s max</sub>	130 °C	130 °C 70 seconds			
Preheat Time $t_s$ from $T_{s  min}$ to $T_{s  max}$	t <sub>s</sub>	70 seconds				
Ramp-up Rate	ΔΤ	150 °C max.	150 °C max.			
Peak temperature	T <sub>p</sub>	250 °C - 260 °C	235 °C - 260 °C			
Time of actual peak temperature	t <sub>p</sub>	max. 10 seconds max. 5 seconds each wave	max. 10 seconds max. 5 seconds each wave			
Ramp-down Rate, Min		~ 2 K/ second	~ 2 K/ second			
Ramp-down Rate, Typical		~ 3.5 K/ second	~ 3.5 K/ second			
Ramp-down Rate, Max		~ 5 K/ second	~ 5 K/ second			
Time 25°C to 25°C		4 minutes	4 minutes			

<sup>1)</sup> refer to EN61760-1:2006 refer to EN61760-1:2006

www.we-online.com eiSos@we-online.com		w. Rising Cage Clamp WR-TBL			691216900002					
	WÜRTH ELEKTRONIK	1 1	DO1.002	status Valid		DATE (YYYY-MM-DD 2017-07-14	)	BUSINESS UNIT eiCan	PAGE 3/5	

### **Cautions and Warnings:**

# The following conditions apply to all goods within the product services of the Connectors of Würth Elektronik eiSos GmbH & Co. KG:

#### General:

- This electronic component is designed and developed with the intention for use in general electronics equipment.
- Before incorporating the components into any equipment in the field such as aerospace, aviation, nuclear control, submarine, transportation, (automotive control, train control, ship control), transportation signal, disaster prevention, medical, public information network etc. where higher safety and reliability are especially required or if there is possibility of direct damage or injury to human body, Wurth Elektronik must be asked for a written approval.
- In addition, even electronic component in general electronic equipment, when used in electrical circuits that require high safety,
   reliability functions or performance, the sufficient reliability evaluation-check for the safety must be performed by the user before usage.
- The connector is designed and manufactured to be used within the datasheet specified values
- Do not use the connector outside the datasheet specifications.
- Prevent any damage or scratches on the connector, especially on the actuator.
- Direct mechanical impact to the product shall be prevented (e.g overlapping of the PCB's).
- The responsibility for the applicability of the customer specific products and use in a particular customer design is always within the
  authority of the customer. All technical specification for standard products do also apply to customer specific products.
- The Connectors are designed to be used along with Würth Elektronik counterparts and tools. Würth Elektronik cannot insure the
  reliability of these components while being used with other products.

#### **Product Specific:**

#### Soldering

- The solder profile must comply with the WE technical soldering specification, otherwise this will void the warranty.
- Other soldering methods are not verified and have to be validated by the customer at his own risk.

#### Cleaning and Washing:

- Parts are not constructed for washing, so washing can cause malfunction afterwards.
- Cleaning agent that are used to clean the customer applications might damage or change the characteristics of the component, body, pins and termination.
- Please do not submerse our washable products into water or cleaning agents or put them in locations exposed to water completely.
- When cleaning by hand (brushing), please do not use excessive force on our connectors to avoid malfunction afterwards, because
  customer could deform function relevant areas.
- We recommended a solution without organic acid (preserve the plating against corrosion) volatile, without residues and compatible with the plastic.

• We recommend to perform tests and to let a part in immersion in the solution 8 to 12 hours and see if there is a degradation.

#### Storage Conditions:

 The Connectors are considered MSL1 into closed original packaging and are not subject to storage time limits regarding the moisture sensivity but all products shall be used before the end of the period of 12 months based on the products date code, if not 100% solderability can't be warranted.

#### Handling:

- Do not repeatedly operate the connector with excessive force. It may damage or deforms the contact dome which results in malfunction.
- In the case a product requires particular handling precautions, in addition to the general recommendations mentioned here before, these
  will appear on the product datasheet.



This electronic component has been designed and developed for usage in general electronic equipment only. This product is not authorized for use in equipment only. This product is reasonably expected to cause severe personal injury or death, unless the parties have executed an agreement specifically governing such use. Moreover Wirth Elektronik eiSos GmbH & Co KG products are neither designed nor intended for use in areas such as military, aerospace, aviation, nuclear control, submarine, transportation fluormotive control, train control, ship control), train control, ship control), train control, ship control, single executed an agreement specifically governing such use. Moreover Wirth Elektronik eiSos GmbH & Co KG must be informed about the intent of such usage before the design-in stage. In addition, sufficient reliability evaluation checks for safety must be performed on every electronic component which is used in electrical circuits that require high safety and reliability functions or performance.

## **Important Notes**

# The following conditions apply to all goods within the product range of Würth Elektronik eiSos GmbH & Co. KG:

#### 1. General Customer Responsibility

Some goods within the product range of Würth Elektronik eiSos GmbH & Co. KG contain statements regarding general suitability for certain application areas. These statements about suitability are based on our knowledge and experience of typical requirements concerning the areas, serve as general guidance and cannot be estimated as binding statements about the suitability for a customer application. The responsibility for the applicability and use in a particular customer design is always solely within the authority of the customer. Due to this fact it is up to the customer to evaluate, where appropriate to investigate and decide whether the device with the specific product characteristics described in the product specification is valid and suitable for the respective customer application or not.

#### 2. Customer Responsibility related to Specific, in particular Safety-Relevant Applications

It has to be clearly pointed out that the possibility of a malfunction of electronic components or failure before the end of the usual lifetime cannot be completely eliminated in the current state of the art, even if the products are operated within the range of the specifications. In certain customer applications requiring a very high level of safety and especially in customer applications in which the malfunction or failure of an electronic component could endanger human life or health it must be ensured by most advanced technological aid of suitable design of the customer application that no injury or damage is caused to third parties in the event of malfunction or failure of an electronic component. Therefore, customer is cautioned to verify that data sheets are current before placing orders. The current data sheets can be downloaded at www.we-online.com.

#### 3. Best Care and Attention

Any product-specific notes, cautions and warnings must be strictly observed. Any disregard will result in the loss of warranty.

#### 4. Customer Support for Product Specifications

Some products within the product range may contain substances which are subject to restrictions in certain jurisdictions in order to serve specific technical requirements. Necessary information is available on request. In this case the field sales engineer or the internal sales person in charge should be contacted who will be happy to support in this matter.

#### 5. Product R&D

Due to constant product improvement product specifications may change from time to time. As a standard reporting procedure of the Product Change Notification (PCN) according to the JEDEC-Standard inform about minor and major changes. In case of further queries regarding the PCN, the field sales engineer or the internal sales person in charge should be contacted. The basic responsibility of the customer as per Section 1 and 2 remains unaffected.

#### 6. Product Life Cycle

Due to technical progress and economical evaluation we also reserve the right to discontinue production and delivery of products. As a standard reporting procedure of the Product Termination Notification (PTN) according to the JEDEC-Standard we will inform at an early stage about inevitable product discontinuance. According to this we cannot guarantee that all products within our product range will always be available. Therefore it needs to be verified with the field sales engineer or the internal sales person in charge about the current product availability expectancy before or when the product for application design-in disposal is considered. The approach named above does not apply in the case of individual agreements deviating from the foregoing for customer-specific products.

#### 7. Property Rights

All the rights for contractual products produced by Würth Elektronik eiSos GmbH & Co. KG on the basis of ideas, development contracts as well as models or templates that are subject to copyright, patent or commercial protection supplied to the customer will remain with Würth Elektronik eiSos GmbH & Co. KG does not warrant or represent that any license, either expressed or implied, is granted under any patent right, copyright, mask work right, or other intellectual property right relating to any combination, application, or process in which Würth Elektronik eiSos GmbH & Co. KG components or services are used.

#### 8. General Terms and Conditions

Unless otherwise agreed in individual contracts, all orders are subject to the current version of the "General Terms and Conditions of Würth Elektronik eiSos Group", last version available at www.we-online.com.



This electronic component has been designed and developed for usage in general electronic equipment only. This product is not authorized for use in equipment where a higher safety standard and reliability standard and reliability standard and reliability standard and reliability standard in especially required or where a failure of the product is reasonably expected to cause severe personal injury or death, unless the parties have executed an agreement specifically governing such use. Moreover Würth Elektronik elSos GmbH & Co KG must be informed in every electronic component which is used in electrical circuits that require high safety and reliability functions or performance on every electronic component which is used in electrical circuits that require high safety and reliability functions or performance on every electronic component which is used in electrical circuits that require high safety and reliability functions or performance.

# **X-ON Electronics**

Largest Supplier of Electrical and Electronic Components

Click to view similar products for Fixed Terminal Blocks category:

Click to view products by Wurth manufacturer:

Other Similar products are found below:

MBE-1512 MBE-154 MBE-156 MBES-153 MBES-156 MH-2512 MHE-132 MHE-163 MI-254 (35) MI-272 880507 MPT-275

15602-04-08-21 ELM023100 BA311TU BA411SU MV-152 MV-252-D MV-253/NCNOC MV-254-D MV-255 MV-462 MV-493 MVE
253 MVE-273 MVEB-153 1700096 1705142 1712417 1713020 1713088 1745195 1760594 1776118-2 1790852 1-796689-8 1-796692-6

1800001 1800114 1995279 20020314-C121B01LF CB2-12 KP03215000J0G KP04215000J0G S451 282802-2 29.007 29.116 30.103

30.106