



50W CONVECTION COOLED

The LCS series of regulated output convection cooled AC-DC power supplies are designed to provide a cost effective solution for industrial electronics and technology applications. Features include output voltage adjustment, a power 'ON' LED, low stand-by power consumption, output short circuit protection, over current and over voltage protection. Applications include auxiliary power sources, security installations, lighting control, smart home or office control systems, ticketing and vending applications.

Features

- 50W convection cooled
- ITE & industrial approvals
- Integrated connector cover
- Class B conducted & radiated emissions
- Input voltage range 85-264VAC
- 300VAC withstand voltage for 5s
- Output voltages from 5V to 48VDC
- Efficiency to 90%
- Short circuit, overvoltage & overload protection
- Conformal coating option
- -30°C to +70°C operating temperature
- 3 year warranty

AC-DC POWER SUPPLIES



Applications





Industrial Electronics

Technology

Dimensions

3.89" x 3.23" x 1.18" (99.0 x 82.0 x 30.0 mm)

Models & Ratings

Model Number(3)	Outp	Output Voltage		Ripple & Noise	Efficiency ⁽²⁾	Maximum	Power
Model Nulliber	Nominal	Adjustment Range ⁽⁴⁾	Output Current	pk to pk ⁽¹⁾	Efficiency	Capacitive Load	Power
LCS50US05	5.0V	4.5 - 5.5V	10.0A	80mV	82%	8500µF	50W
LCS50US12	12.0V	10.2 - 13.8V	4.2A	120mV	86%	2000μF	50W
LCS50US15	15.0V	13.5 - 18.0V	3.4A	120mV	88%	1500µF	51W
LCS50US24	24.0V	21.6 - 28.8V	2.2A	150mV	89%	1000µF	53W
LCS50US36	36.0V	32.4 - 39.6V	1.45A	200mV	89%	800μF	52W
LCS50US48	48.0V	43.2 - 52.8V	1.1A	200mV	90%	680µF	53W

Notes:

- $1.\ Ripple\ \&\ noise\ measured\ with\ 20MHz\ bandwidth\ and\ 47\mu F\ electrolytic\ capacitor\ in\ parallel\ with\ 0.1\mu F\ ceramic\ capacitor.$
- 2. Typical efficiencies measured at 230VAC full load.
- 3. Add suffix -E to model number to specify conformal coating option, MOQ applies, please contact sales.
- 4. Output power rating must not be exceeded.

Input

Characteristic	Minimum	Typical	Maximum	Units	Notes & Conditions
	85	115/230	264	VAC	Derate output power linearly from 100% at 100VAC to 80% at 85VAC
Input Voltage - Operating	120		373	VDC	Alternative input. Not to be used in addition to AC input. DC input not included in safety approvals, external DC rated fuse required. Derate output power linearly from 100% at 140VDC to 80% at 120VDC
Input Frequency	47	50/60	63	Hz	
Surge Withstand	300VAC for r	300VAC for maximum 5s			
Innut Cument Full Load		1.2		А	115VAC
Input Current - Full Load		0.8		А	230VAC
No Load Input Power			0.3	W	
l		30		Δ.	115VAC cold start at 25°C ambient
Inrush Current		50		А	230VAC cold start at 25°C ambient
Earth Leakage Current			0.75	mA	230VAC/50Hz (Typ)
Input Protection	T3.15A / 250	T3.15A / 250VAC Internal fuse fitted in line			

Output

Characteristic	Minimum	Typical	Maximum	Units	Notes & C	onditions
Output Voltage	5		48	VDC	See Mode	ls & Ratings table
1 33 10 14		±2		0/ 5	Full load	LCS50US05
Initial Set Accuracy		±1		%	Full load	All other models
Voltage Adjustment			±10	%		
Minimum Load	0			А	No minimum load required	
Start Up Delay			300	ms	115/230VAC full load	
Hald Ha Time		8			115VAC	
Hold Up Time		30		ms	230VAC	
Drift			±0.03	%	After 20 m	inutes warm up, 230VAC, 0°C to 50°C
Line Regulation			±0.5	%	100-264VAC, full load	
			±1	% 0-100% load	0-100%	LCS50US05
Load Regulation			±0.5		load	All other models
Transient Response			10	%	Recovery within 1% in less than 3ms for a 50-75% and 75-50% step	
Ripple & Noise	80		200	mV pk-pk	20MHz bandwidth and 47μF electrolytic capacitor in parallel with 0.1μF ceramic capacitor. See Models & Ratings table	
Over/Undershoot			10	%	Full load	
			6.3		LCS50US	05
			16.2		LCS50US	12
			21.75		LCS50US	
Overvoltage Protection			33.6	VDC	LCS50US2	Auto recovery
			48.6		LCS50US	36
			60.0		LCS50US48	18
Overload Protection	110		200	%	Nominal output current, auto recovery	
Temperature Coefficient		±0.03		%/°C		
Short Circuit Protection			5	s	Trip and re	start, auto recovery

─ LCS50 Series

General

Characteristic	Minimum	Typical	Maximum	Units	Notes & Conditions
Efficiency		89		%	230VAC Full load (see Models & Ratings table)
Isolation: Input to Output	4000			VAC	
Input to Ground	2000			VAC	Class I construction
Output to Ground	1250			VAC	
Switching Frequency		65		kHz	
Power Density			3.37	W/in³	
Mean Time Between Failure	300			khrs	MIL-HDBK-217F, Notice 2 +25°C GB
Weight		0.396 (180)		lb(g)	
Case Material	Aluminium chass	Aluminium chassis with vented galvanized steel cover			
Conformal Coating Option	Acrylic resin, ULS	Acrylic resin, UL94V-0 rated, certified (UL No. E351072), minimum 30µm coating thickness. Add suffix -E to part number			

Environmental

Characteristic	Minimum	Typical	Maximum	Units	Notes & Conditions
Operating Temperature	-30		+70	°C	See derating curve
Storage Temperature	-40		+85	°C	
Cooling	Natural convection	Natural convection			
Humidity	5		90	%RH	Non-condensing
Operating Altitude			5000	m	
Shock and Vibration	Tested according to EN60068-2-27, 10 - 500Hz, 5g (1H) for each X, Y and Z plane				

EMC: Emissions

Phenomenon	Standard	Test Level	Notes & Conditions
Conducted	EN55032	Class B	
Radiated	EN55032	Class B	
Harmonic Current	EN61000-3-2	Class A	

EMC: Immunity

Phenomenon	Standard	Test Level	Criteria	Notes & Conditions
ESD Immunity	EN61000-4-2	3	Α	Contact ±6kV / Air ±8kV
Radiated Immunity	EN61000-4-3	3	Α	10V/m
EFT	EN61000-4-4	3	А	±2kV
Surge	EN61000-4-5	Installation class 4	А	Line to line ±2kV, line to ground ±4kV
Conducted	EN61000-4-6	3	Α	10Vrms
Dips	EN61000-4-11	Dip. 100% (0VAC), 10ms Dip. 100% (0VAC), 20ms Dip. 60% (88VAC), 200ms Dip. 30% (154VAC), 500ms Dip. 20% (176VAC), 5000ms	А	
Interrupt		Int. 100% (0VAC), 5000ms	В	0%, 70%

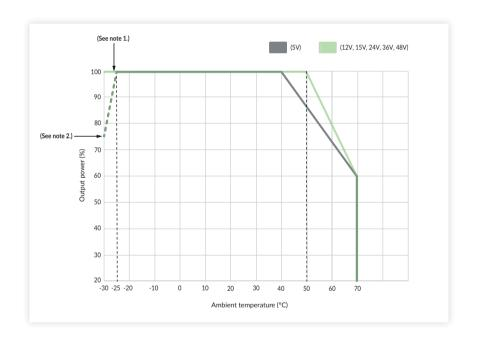


Safety Approvals

Safety Agency	Standard	Notes & Conditions
UL	UL62368-1	Information Technology
TUV	EN62368-1	Information Technology
CE	LVD	

Application Notes

Temperature Derating

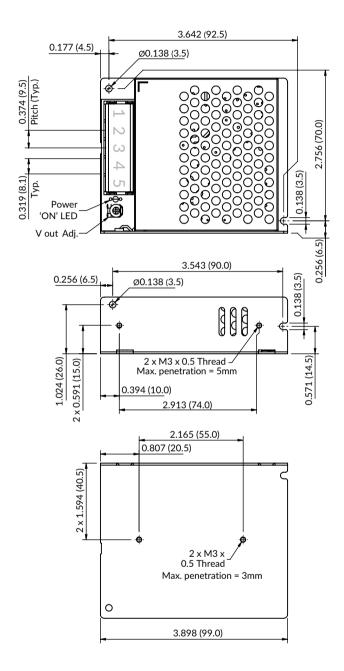


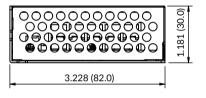
Notes:

- 1. With 230VAC or 140VDC input no derating below -25°C
- 2. With input at 100VAC or 120VDC derate output power to 75%

─ LCS50 Series

Mechanical Details





Pin-Out				
Pin	Function			
1	AC(L)			
2	AC(N)			
3				
4	-Vo			
5 +Vo				

Connector torque: M3.5, 0.8Nm

Notes:

- 1. All dimensions are in inches (mm).
- 2. Tightening torque: M3, 0.4Nm fixings
- 3. General tolerances: ±0.039 (±1.00)
- 4. Chassis must be connected to protective earth.

X-ON Electronics

Largest Supplier of Electrical and Electronic Components

Click to view similar products for Switching Power Supplies category:

Click to view products by XP Power manufacturer:

Other Similar products are found below:

70841011 73-551-0005 73-551-0048 73-558-0015I PS3E-B12F PS3E-E12F AAD600S-4-OP R22095 KD0204 9021 LDIN100150 LPM000-BBAR-01 LPX17S-C EVS57-10R6/R FP80 FRV7000G 22929 CQM1IA121 40370121900 VI-PU22-EXX 40370121910 LDIN5075 LPM615-CHAS LPX140-C 09-160CFG 70841025 VPX3000-CBL-DC VI-LUL-IU LPM000-BBAR-05 LPM000-BBAR-08 LPM124-OUTA1-48 LPM000-BBAR-07 LPM109-OUTA1-10 08-30466-1055G 08-30466-2175G 08-30466-2125G DMB-EWG TVQF-1219-18S 73-551-0015I 6504-226-2101 CQM1IPS01 SP-300-5 CQM1-IPS02 VI-MUL-ES 22829 08-30466-0065G VI-RU031-EWWX 08-30466-0028G VP-C2104853 CA400 H47251