

#### Bridge Rectifiers Reverse Voltage600-1000v Forward current-4A

#### **Features**

Glass passivated chip
High surge current capability
Ldeal for surface mounted applications
Low power loss, high efficiency
Plastic Case Material has UL Flammability

#### Mechanical Data

Package: GBP

Terminals:Tin Plated leads, solderable per

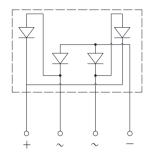
Mil-STD-750 Method 2026

Polarity: As marked

Molding compound meets UL 94 V-0 flammability rating,

**ROHS-compliant** 





#### Maximum Ratings (Ta=25℃ Unless otherwise specified)

Type Number	SYMBOL	GBP410		
Maximum Recurrent Peak Reverse Voltage	V <sub>RRM</sub>	1000	V	
Maximum RMS Voltage	V <sub>RMS</sub>	700	V	
Maximum DC Blocking Voltage	V <sub>DC</sub>	1000	V	
Maximum Average Forward Rectified Current at TL = 100 ℃		4.0	А	
Peak Forward Surge Current 8.3ms Single half-sine-wave superimposed on rated load(JEDEC Method) on rated	IEOM	80.0	Α	
Forward Surge Current (Non-repetitive) @1ms, square wave, 1 cycle, Tj=25℃	- IFSM	160.0		
Current squared time @1ms≤t8.3≤ms Tj=25℃,Rating of per diode	l <sup>2</sup> t	26.6	A <sup>2</sup> S	
Maximum Forward Voltage at 3.0A DC	$V_{FM}$	1.1	V	
Maximum Reverse Current TA = 25 ℃	ID	5		
at Rated DC Blocking Voltage TA = 100 ℃	- IR	100	uA	
Typical Thermal Resistance	$R_{QJa}$	75.0	°C/W	
Operating Junction Temperature Range	TJ	—55to+150	$^{\circ}\!\mathbb{C}$	
Storage Temperature Range	T <sub>STG</sub>	—55to+150	$^{\circ}$	

FIG. 1MAXIMUM AVERAGE FORWARD CURRENT DERATING

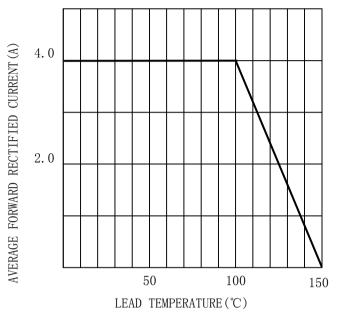


FIG. 2TYPICAL FORWARD CHARACTERISTICS

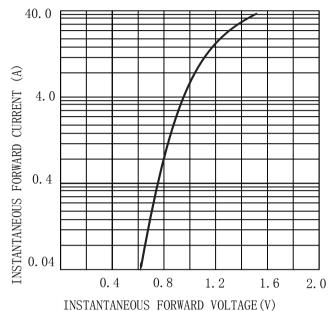


FIG. 3MAXIMUM NON-REPEITIVE SURGE CURRENT

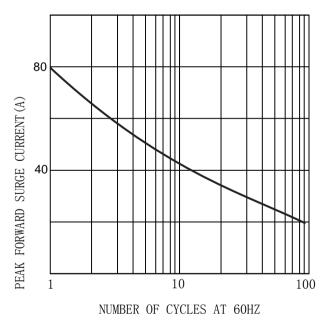
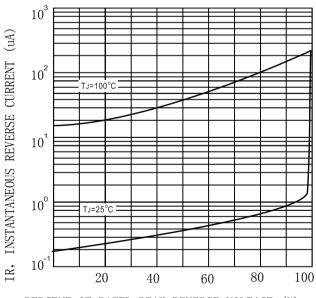
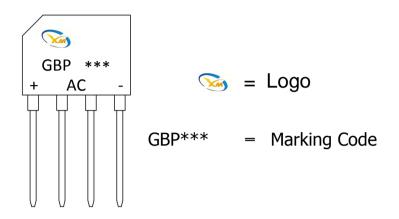


FIG. 4 TYPICAL REVERSE CHARACTERISTICS (per element)



PERCENT OF RATED PEAK REVERSE VOLTAGE (%)

## **MARKING INFORMATION**



## PACKING REQUIRMENTS

. PS The carton packaging

Print according to customer request

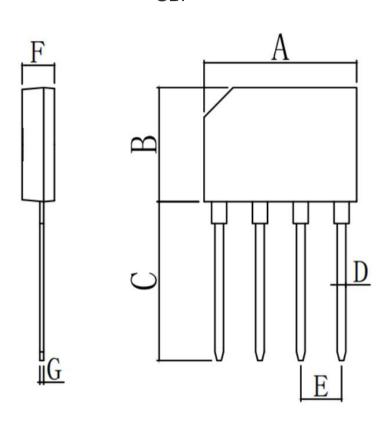
# **PACKING REQUIRMENTS**

• Ps The carton packaging

DEVICE	Q'TY/REE	BOX/CAR	Q'TY/REE
TYPE	L (pcs)	TOON	L (pcs)
GBP	500	10	5000

# Outline Dimensions





GBP					
DIM	INC HES		MM		
	MIN	MAX	MIN	MAX	
A	0.55	0.57	14.00	14. 50	
В	0.40	0.42	10. 20	10.60	
С	0.56	0.58	14. 30	14. 70	
D	0.03	0.03	0.70	0.80	
Е	0.14	0.16	3.60	4.00	
F	0.11	0.13	2.80	3.20	
G	0.01	0.01	0.28	0.38	

### Important Statements and disclaimers.

Do not copy or modify file information without permission.

Xumao Micro reserves the right to modify this document and its products.

Specifications are available without prior notice. Customer shall obtain and confirm the latest product information and specifications prior to final design, purchase or use.

Xumao Micro does not assume any implied warranties, including warranties of fitness for special purposes, non-infringement and merchantability.

The products shown here are not designed and licensed for demanding equipment at a level of reliability or for human life and any life-saving related applications or life-sustaining, such as medical devices, transportation equipment, aerospace machinery, and so on. Customers who use or sell these products for such applications do so at their own risk.

As Xumao Micro uses batch number as tracking benchmark, please provide batch number for tracking in case of exception.

### **X-ON Electronics**

Largest Supplier of Electrical and Electronic Components

Click to view similar products for Bridge Rectifiers category:

Click to view products by XUMAO manufacturer:

Other Similar products are found below:

MB2510 MB252 MB356G MB358G GBJ1504-BP GBU10B-BP GBU15K-BP GBU4A-BP GBU4D-BP DB101-BP DF01 DF10SA-E345 KBPC50-10S RS405GL-BP GBJ1502-BP GBU6M TB102M MB1510 MB86 TL401G MDA920A2 TU602 TU810 MP5010W-BP MP501W-BP MP502-BP KBPC25-02 VBO160-12NO7 VS-110MT120KPBF VS-60MT80KPBF DB105-BP DF1510S VS-40MT160PAPBF GBU4G-BP GSIB15A80-E3/45 DB104-BP D3SB60 TB354 GBJ2504-BP 26MB100A B1S-G VS-40MT160KPBF VU0162-16NO7 ABS10-G GBU6B-BP GBJ1508-BP BR5010-G ABS6-G B125C800G-E4/51 MSB15MH-13