# RS2MF

#### Fast recovery diode Reverse Voltage1000v Forward current-2.0A

#### **Features**

Glass passivated chip
High surge current capability
Ldeal for surface mounted applications
Low power loss, high efficiency
Plastic Case Material has UL Flammability

#### Mechanical Data

Package: SMAF

Terminals:Tin Plated leads, solderable per

Mil-STD-750 Method 2026

Polarity: As marked

Molding compound meets UL 94 V-0 flammability rating,

**ROHS-compliant** 





## Maximum Ratings (Ta=25 ℃ Unless otherwise specified)

Type Number	SYMBOL	RS2MF	Umit	
Maximum Recurrent Peak Reverse Voltage	$V_{RRM}$	1000	V	
Maximum RMS Voltage	$V_{RMS}$	700	V	
Maximum DC Blocking Voltage	$V_{DC}$	1000	V	
Maximum Average Forward Rectified Current	IO <sub>(AV)</sub>	2.0	Α	
Peak Forward Surge Current 8.3ms Single half-sine-wave superimposed on rated load(JEDEC Method) on rated	- IFSM	50.0	Α	
Forward Surge Current (Non-repetitive) @1ms, square wave, 1 cycle, Tj=25℃	ıı öw	100.0	Α	
Current squared time @1ms≤t8.3≤ms Tj=25℃,Rating of per diode	l <sup>2</sup> t	10.4	A <sup>2</sup> S	
Maximum Forward Voltage at 2.0A DC	V <sub>FM</sub>	1.30	V	
Maximum Reverse Current TA = 25 ℃	ID	5.0		
at Rated DC Blocking Voltage TA = 125℃	- IR	100.0	uA uA	
Maximum reverse recovery time	Trr	500.0	ns	
Typical Thermal Resistance Between junction and	$R_{QJa}$	65.0	°C/W	
Operating Junction Temperature Range	T <sub>J</sub>	—55to+150	$^{\circ}\!$	
Storage Temperature Range	T <sub>STG</sub>	—55to+150	${\mathbb C}$	

# RS2MF

FIG. 1MAXIMUM AVERAGE FORWARD CURRENT DERATING

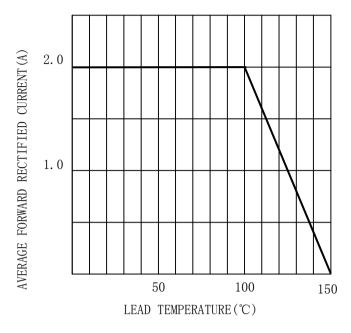


FIG. 2TYPICAL FORWARD CHARACTERISTICS

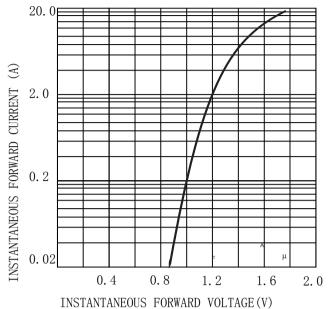


FIG. 3MAXIMUM NON-REPEITIVE SURGE CURRENT

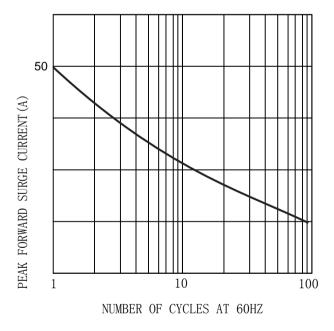
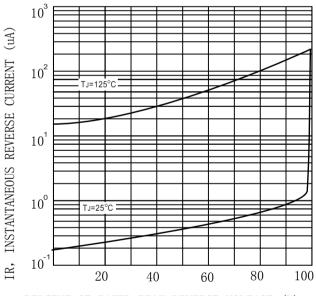


FIG. 4 TYPICAL REVERSE CHARACTERISTICS (per element)



PERCENT OF RATED PEAK REVERSE VOLTAGE (%)

### **MARKING INFORMATION**



🤝 = Logo

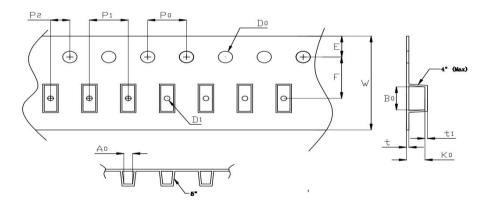
\*\*\*\* = Date Code Marking

RS2M = Marking Code

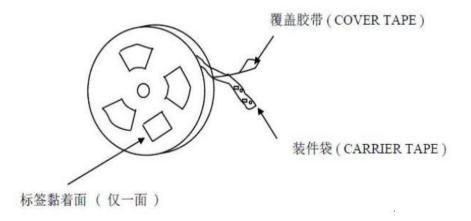
Print according to customer request

# **PACKING REQUIRMENTS**

· Carrier tape packing



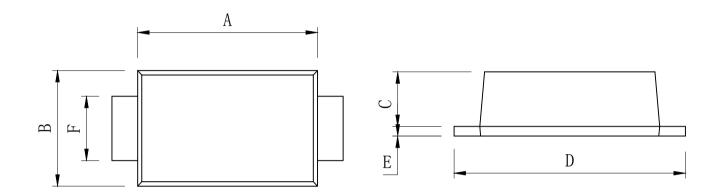
Specificati ons	Carrier tape type	Ao	Во	Ко	Ро	W	t	Exiplain
SMAF	Anti-static	2.83± 0.10	4.9± 0.10	1.45± 0.05	4.00± 0.10	12.0± 0.10	0.23± 0.05	



DEVICE TYPE	Tape	13"Reel			7"Reel			
	TYPE	width	Q'TY/REEL (pcs)	BOX/CAR TOON	Q'TY/REEL (pcs)	Q'TY/REEL (pcs)	BOX/CAR TOON	Q'TY/REEL (pcs)
1	SMAF	12mm	10000	20	200000	3000	64	192000

# Outline Dimensions

# **SMAF**



SMAF							
DIM	INC	HES	MM				
DIM	MIN	MAX	MIN	MAX			
A	0. 13	0. 15	3. 2	3.8			
В	0.09	0.11	2.3	2. 7			
С	0.03	0.05	0.8	1.2			
D	0. 16	0.20	4	5			
Е	/	0.01	/	0.3			
F	0.04	0.08	1	2			



## Important Statements and disclaimers.

Do not copy or modify file information without permission.

Xumao Micro reserves the right to modify this document and its products.

Specifications are available without prior notice. Customer shall obtain and confirm the latest product information and specifications prior to final design, purchase or use.

Xumao Micro does not assume any implied warranties, including warranties of fitness for special purposes, non-infringement and merchantability.

The products shown here are not designed and licensed for demanding equipment at a level of reliability or for human life and any life-saving related applications or life-sustaining, such as medical devices, transportation equipment, aerospace machinery, and so on. Customers who use or sell these products for such applications do so at their own risk.

As Xumao Micro uses batch number as tracking benchmark, please provide batch number for tracking in case of exception.

### **X-ON Electronics**

Largest Supplier of Electrical and Electronic Components

Click to view similar products for Rectifiers category:

Click to view products by XUMAO manufacturer:

Other Similar products are found below:

70HFR40 FR105 R0 RL252-TP 1N5397 JANTX1N5634A 1N4005-TR 1N4007-BP UFS120Je3/TR13 20ETS12S RRE02VS6SGTR

MS306 A1N5404G-G CRF02(T5L,TEMQ) ACGRB207-HF CLH07(TE16L,Q) CLH03(TE16L,Q) 1N5395-TP UES1302 ACGRC307-HF

ACEFC304-HF DZ-1380 85HFR60 40HFR60 70HF120 85HFR80 SCF7500 SM100 ACGRA4001-HF SKN70/08 SKR70/08 NTE5819

NTE5827 NTE5828 NTE5911 NTE5915 NTE6104 NTE6163 NTE6164 NTE6165 NTE6364 TSD3G SET130312 NRVUS110VT3G

UES1106 UES1306 NRVUS240VT3G D5FE60-5063 R4000GPS-TP D4015L56TP UES1306HR2