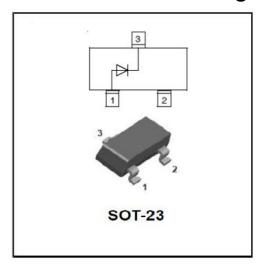






Small-Signal Fast Switching Diodes



Features

- VR 100V
- I_{FAV} 200mA

Typical Applications

•Low-Leakage

Mechanical Data

• Package: SOT23

• Terminals: Tin plated leads, solderable per

J-STD-002 and JESD22-B102

●Marking: JV

■Maximum Ratings (Ta=25°C Unless otherwise specified)

PARAMETER	SYMBOL	UNIT	Conditions	VALUE
Repetitive peak reverse voltage	V_{RRM}	٧		85
Reverse voltage	V_R	٧	IR=100uA	100
Peak forward surge current	IFSM	Α	Non-Repetitive t = 1 μs	4
Average forward current	I _{FAV}	mA		200
Power dissipation	P _{tot}	mW		225
Maximum junction temperature	T _j	$^{\circ}$		150
Storage temperature range	T _{stg}	$^{\circ}$		-55 to +150

■Electrical Characteristics (Ta=25°C Unless otherwise specified)

PARAMETER	Symbol	UNIT	Conditions	Min	Max
Breakdown Voltage	V _R	V	IR=100uA	100	
	V _F	V	IF=1mA		0.9
Farmed Valle as			IF=10mA		1.0
Forward Voltage			IF=50mA		1.1
			IF=150mA		1.25
Reverse Leakage Current	I _R	nA	VR=75V		5
Capacitance	С	pF	VR=0V,f=1MHz		4
Reverse Recovery Time	Trr	us	IF=IR=10mA, Irr=0.1*IR, RL=100Ω		3

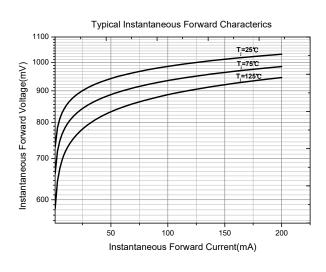


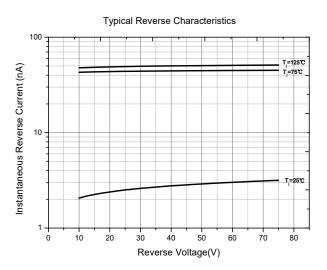
BAS116

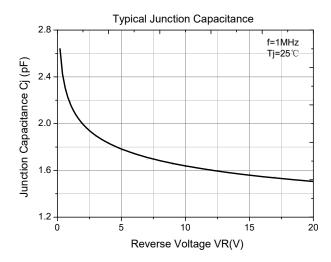
■Ordering Information (Example)

PREFERED P/N	PACKING CODE	UNIT WEIGHT(g)	MINIMUM PACKAGE(pcs)	INNER BOX QUANTITY(pcs)	OUTER CARTON QUANTITY(pcs)	DELIVERY MODE
BAS116	F2	Approximate 0.008	3000	30000	120000	7" reel

■ Characteristics (Typical)

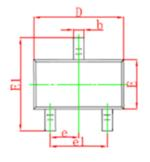


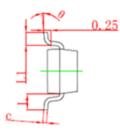


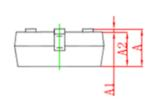




■SOT-23 Package Outline Dimensions

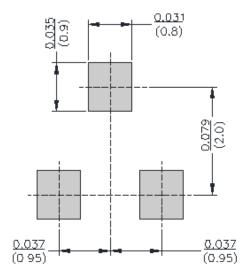






Symbol -	Dimensions In	n Millimeters	Dimensions In Inches		
	Min	Max	Min	Max	
A	0. 900	1. 150	0. 035	0. 045	
A1	0.000	0. 100	0.000	0.004	
A2	0. 900	1.050	0. 035	0. 041	
ь	0.300	0. 500	0.012	0.020	
с	0. 100	0. 200	0.004	0.008	
D	2.800	3, 000	0. 110	0.118	
Е	1. 200	1. 400	0. 047	0. 055	
E1	2. 250	2. 550	0.089	0.100	
e	0. 95	OTYP	0. 037TYP		
e1	1.800	2. 000	0.071	0.079	
L	0.55	OREF	0. 022REF		
L1	0.300	0. 500	0.012	0.020	
θ	0°	8°	0°	8°	

■SOT-23Suggested Pad Layout





BAS116

Disclaimer

The information presented in this document is for reference only. Yangzhou Yangjie Electronic Technology Co., Ltd. reserves the right to make changes without notice for the specification of the products displayed herein to improve reliability, function or design or otherwise.

The product listed herein is designed to be used with ordinary electronic equipment or devices, and not designed to be used with equipment or devices which require high level of reliability and the malfunction of with would directly endanger human life (such as medical instruments, transportation equipment, aerospace machinery, nuclear-reactor controllers, fuel controllers and other safety devices), Yangjie or anyone on its behalf, assumes no responsibility or liability for any damages resulting from such improper use of sale.

This publication supersedes & replaces all information previously supplied. For additional information, please visit our website http://www.21yangjie.com, or consult your nearest Yangjie's sales office for further assistance.

X-ON Electronics

Largest Supplier of Electrical and Electronic Components

Click to view similar products for Diodes - General Purpose, Power, Switching category:

Click to view products by Yangjie manufacturer:

Other Similar products are found below:

MCL4151-TR3 MMBD3004S-13-F RD0306T-H BAV17-TR BAV19-TR 1N3611 NTE156A NTE574 NTE6244 1SS181-TP

1SS400CST2RA SDAA13 SHN2D02FUTW1T1G LS4151GS08 1N4449 1N456A 1N4934-E3/73 1N914B 1N914BTR 1SS226-TP

RFUH20TB3S D291S45T BAV300-TR BAW56DWQ-7-F BAW75-TAP MM230L-CAA IDW40E65D1 JAN1N3600 JAN1N4153-1

JAN1N4454-1 JAN1N4454UR-1 LL4151-GS18 053684A SMMSD4148T3G 707803H NSVDAN222T1G CDSZC01100-HF LL4150-M-08

1N4454-TR BAV199E6433HTMA1 BAV70HDW-7 BAS28-7 JANTX1N6640 BAW56HDW-13 BAS28 TR VS-HFA04SD60STR-M3

NSVM1MA152WKT1G 1SS388-TP RGP30D-E3/73 VS-8EWF02S-M3