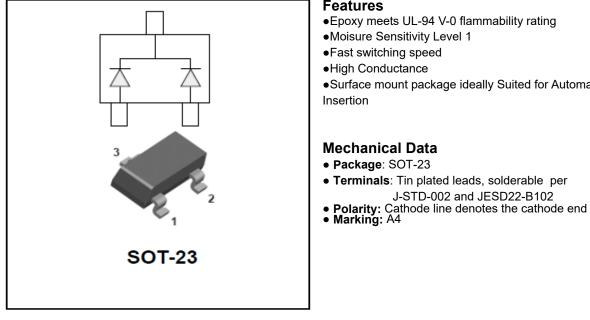
Dual Switching Diode



Features

•Epoxy meets UL-94 V-0 flammability rating

•Surface mount package ideally Suited for Automatic

- Terminals: Tin plated leads, solderable per J-STD-002 and JESD22-B102

■Maximum Rating, (Ta=25°C Unless otherwise specified)

Item	Symbol	Unit	Value
Peak Reverse Voltage	V _{RRM}	V	100
Reverse Voltage	V _R	V	75
Forward Continuous Current@f>=50Hz, Per Leg	l _F	mA	150
Non-Repetitive Peak Forward Surge Current@8.3ms, Half sine-wave, Per Leg	I _{FSM}	А	2.0
Power Dissipation	P _D	mW	350
Maximum Thermal Resisance	R _{thJA}	°C/W	357
Storage Temperature	T _{STG}	°C	-55 to +150
Operating Junction Temperature	Tj	°C	-55 to +150

■Ordering Information (Example)

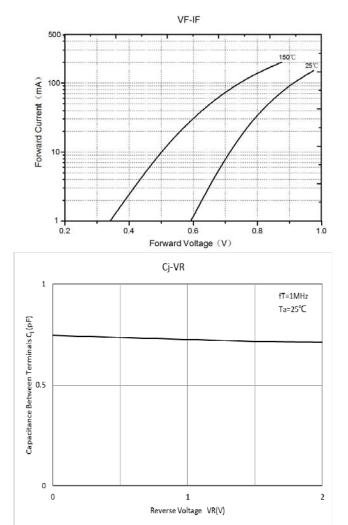
PREFERED P/N	PACKING CODE	UNIT WEIGHT(g)	MINIMUM PACKAGE(pcs)	INNER BOX QUANTITY(pcs)	OUTER CARTON QUANTITY(pcs)	DELIVERY MODE
BAV70	F2	Approximate 0.008	3000	30000	120000	7" reel

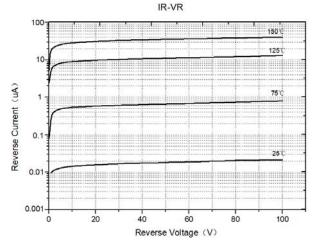
1/4

Electrical Characteristics (Ta=25°C Unless otherwise specified, Per Leg)

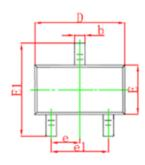
Item	Symbol	Unit	Conditions	Value
Reverse Voltage	V _R	V	IR=2.5uA	75
Maximum Instantaneous Forward Voltage	V _F	V	I _{FM} =10mA	1
Maximum DC Reverse Current	I _R	uA	V _R =75V	2.5
Typical Junction Capacitance	CJ	pF	f=1.0MHz, V _R =0V	4
Reverse Recovery Time	Trr	ns	$I_{\text{F}}\text{=}10\text{mA},V_{\text{R}}\text{=}6\text{V},R_{\text{L}}\text{=}500\Omega,$ $I_{\text{rr}}\text{=}1\text{mA}$	4

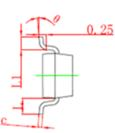
■ Typical Characteristics (Per Leg)

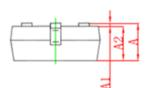




■SOT-23 Package Outline Dimensions

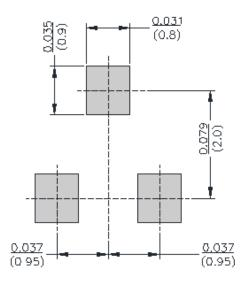






Symbol -	Dimensions Ir	n Millimeters	Dimensions In Inches		
	Min	Max	Min	Max	
A	0.900	1.150	0.035	0.045	
Al	0.000	0.100	0.000	0.004	
A2	0.900	1.050	0.035	0.041	
b	0.300	0.500	0.012	0.020	
c	0.100	0.200	0.004	0.008	
D	2.800	3.000	0.110	0.118	
Е	1.200	1.400	0.047	0.055	
E1	2.250	2.550	0.089	0.100	
e	0.95	OTYP	0. 037TYP		
el	1.800	2.000	0.071	0.079	
L	0.55	OREF	0. 022REF		
L1	0.300	0.500	0.012	0.020	
θ	0°	8°	0°	8*	

■SOT-23Suggested Pad Layout



3/4

BAV70

Disclaimer

The information presented in this document is for reference only. Yangzhou Yangjie Electronic Technology Co., Ltd. reserves the right to make changes without notice for the specification of the products displayed herein to improve reliability, function or design or otherwise.

The product listed herein is designed to be used with ordinary electronic equipment or devices, and not designed to be used with equipment or devices which require high level of reliability and the malfunction of with would directly endanger human life (such as medical instruments, transportation equipment, aerospace machinery, nuclear-reactor controllers, fuel controllers and other safety devices), Yangjie or anyone on its behalf, assumes no responsibility or liability for any damages resulting from such improper use of sale.

This publication supersedes & replaces all information previously supplied. For additional information, please visit our website http:// www.21yangjie.com , or consult your nearest Yangjie's sales office for further assistance.

X-ON Electronics

Largest Supplier of Electrical and Electronic Components

Click to view similar products for Diodes - General Purpose, Power, Switching category:

Click to view products by Yangjie manufacturer:

Other Similar products are found below :

MCL4151-TR3 MMBD3004S-13-F RD0306T-H RD0506LS-SB-1H RGP30G-E373 DSE010-TR-E BAQ333-TR BAQ335-TR BAQ33-GS18 BAS1602VH6327XT BAV17-TR BAV19-TR BAV301-TR BAW27-TAP HSC285TRF-E NSVBAV23CLT1G NTE525 1SS181-TP 1SS184-TP 1SS193,LF 1SS193-TP 1SS400CST2RA SBAV99LT3G SDAA13 LL4448-GS18 SHN2D02FUTW1T1G LS4150GS18 LS4151GS08 SMMBD7000LT3G FC903-TR-E 1N4449 1N4934-E3/73 1SS226-TP APT100DL60HJ RFUH20TB3S RGP30G-E354 RGP30M-E3/73 D291S45T MCL4151-TR BAS 16-02V H6327 BAS 21U E6327 BAS 28 E6327 BAS33-TAP BAS 70-02V H6327 BAV300-TR BAV303-TR3 BAW27-TR BAW56DWQ-7-F BAW56M3T5G BAW75-TAP