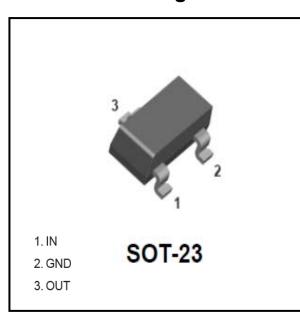




# **Digital Transistors (Built-in Resistors)**



#### **Features**

- •Epoxy meets UL-94 V-0 flammability rating
- •Moisture Sensitivity Level 1
- •Built-in bias resistors enable the configuration of an inverter circuit without connecting external input resistors
- Surface mount package ideally Suited for Automatic Insertion
- •NPN

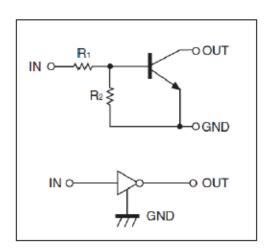
#### **Mechanical Data**

• Package: SOT-23

 Terminals: Tin plated leads, solderable per J-STD-002 and JESD22-B102

• Marking: E23

### **■**Equivalent circuit



### ■Maximum Ratings (Ta=25°C Unless otherwise specified)

ITEM	SYMBOL	UNIT	CONDITIONS	VALUE
Supply Voltage	VCC	V		50
Input Voltage	VIN	V		-5 to +30
Output Current	Ю	mA		100
Power Dissipation	PD	mW		200
Junction Temperature	Tj	$^{\circ}$ C		150
Storage Temperature	TSTG	$^{\circ}$		-55 to +150



## DTC143ZCA

**■Electrical Characteristics** (Ta=25°C unless otherwise specified)

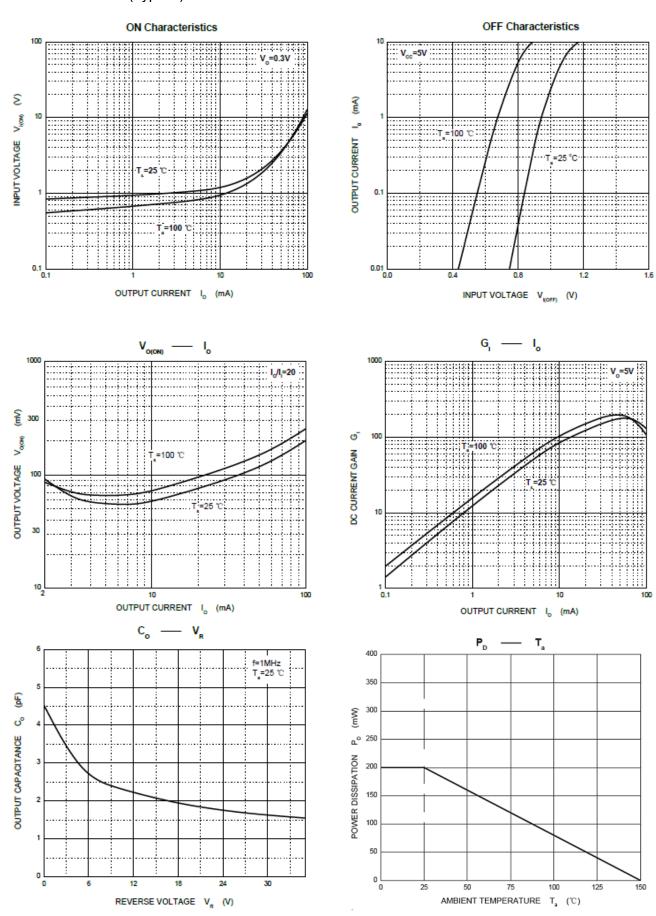
ITEM	SYMBOL	UNIT	CONDITIONS	MIN	TYP	MAX
Input voltage	VI <sub>(off)</sub>	V	VCC=5V,lc=100uA	0.5		
put voitage	VI <sub>(on)</sub>	V	V0=0.3V,Ic=5mA			1.3
Output voltage	Vo <sub>(on)</sub>	V	lo /li =10mA/0.5 mA			0.3
Output current	I <sub>O(off)</sub>	uA	VCC=50V, Vi=0			0.5
DC current gain	GI		Vo=5V, lo =10mA	80		
Input resistance	R <sub>1</sub>	kΩ		3.29	4.7	6.11
Resistance ratio	R <sub>2</sub> /R <sub>1</sub>			8	10	12
Transition frequency	fT	MHz	Vo=10V,IO=5mA,f=100MHz		250	

■ Ordering Information (Example)

PREFERED P/N	PACKING CODE	UNIT WEIGHT(g)	MINIMUM PACKAGE(pcs)	INNER BOX QUANTITY(pcs)	OUTER CARTON QUANTITY(pcs)	DELIVERY MODE
DTC143ZCA	F2	Approximate 0.009	3000	30000	120000	7" reel

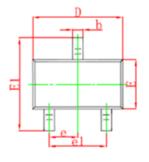


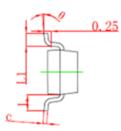
### **■ Characteristics** (Typical)

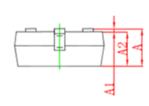




## **■SOT-23 Package Outline Dimensions**

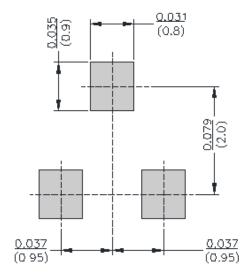






Symbol	Dimensions In	n Millimeters	Dimensions In Inches		
Symool	Min	Max	Min	Max	
A	0. 900	1. 150	0. 035	0.045	
A1	0.000	0. 100	0.000	0.004	
A2	0. 900	1. 050	0. 035	0. 041	
b	0.300	0. 500	0.012	0.020	
с	0. 100	0. 200	0.004	0.008	
D	2, 800	3, 000	0. 110	0. 118	
Е	1. 200	1. 400	0. 047	0. 055	
E1	2. 250	2, 550	0.089	0.100	
e	0.95	OTYP	0. 037TYP		
el	1. 800	2. 000	0.071	0.079	
L	0.55	OREF	0. 022REF		
L1	0.300	0. 500	0.012	0.020	
θ	0°	8°	0°	8°	

## ■SOT-23Suggested Pad Layout





### DTC143ZCA

#### **Disclaimer**

The information presented in this document is for reference only. Yangzhou Yangjie Electronic Technology Co., Ltd. reserves the right to make changes without notice for the specification of the products displayed herein to improve reliability, function or design or otherwise.

The product listed herein is designed to be used with ordinary electronic equipment or devices, and not designed to be used with equipment or devices which require high level of reliability and the malfunction of with would directly endanger human life (such as medical instruments, transportation equipment, aerospace machinery, nuclear-reactor controllers, fuel controllers and other safety devices), Yangjie or anyone on its behalf, assumes no responsibility or liability for any damages resulting from such improper use of sale.

This publication supersedes & replaces all information previously supplied. For additional information, please visit our website http:// www.21yangjie.com , or consult your nearest Yangjie's sales office for further assistance.

## **X-ON Electronics**

Largest Supplier of Electrical and Electronic Components

Click to view similar products for Bipolar Transistors - BJT category:

Click to view products by Yangjie manufacturer:

Other Similar products are found below:

619691C MCH4017-TL-H MMBT-2369-TR BC546/116 BC557/116 BSW67A NJVMJD148T4G NTE123AP-10 NTE153MCP NTE16

NTE195A NTE92 C4460 2N4401-A 2N6728 2SA1419T-TD-H 2SA2126-E 2SB1204S-TL-E 2SC2712S-GR,LF 2SC5488A-TL-H

2SD2150T100R SP000011176 2N2907A 2N3904-NS 2N5769 2SC2412KT146S 2SD1816S-TL-E CPH6501-TL-E MCH4021-TL-E

MJE340 US6T6TR NJL0281DG 732314D CPH3121-TL-E CPH6021-TL-H 873787E IMZ2AT108 UMX21NTR MCH6102-TL-E

NJL0302DG 2N3583 30A02MH-TL-E TN6717A NSV40301MZ4T1G NTE13 NTE26 NTE282 NTE323 NTE350 NTE81